






**Vertical Machining Center Linear Guideways Type** 





(http://www.welegroup.com)

No.458, Shinsing Rd., Hukou Town, Hsin-Chu County 303, Taiwan TEL: +886-3-696-0360 (rep.) FAX: +886-3-696-0370

#### TAICHUNG BRANCH:

No.356, Sanfeng Rd., Houli Dist., Taichung City 421, Taiwan TEL: +886-4-2558-0762 FAX: +886-4-2558-2334

### WELE MECHATRONIC (SU-ZHOU) CO., LTD.


No. 8, Ma-Qiao Industrial Block, Chang-Shu Economic Development Zone, Chang-Shu City, Jiang-Su Province, 215513, China

TEL: +86-512-5229-7868 FAX: +86-512-5229-7866

SALES: 150-5141-3969,150-5141-3981







**WELE MECHATRONIC CO., LTD** 

AQ1050 AQ1265 **AQ1465** AQ1665 AA 65 Series AA 80 Series AA 90 Series **AQ Series VQ** Series **UG Series VTC Series RB Series** SB Series LB Series MB Series **HB Series UB Series** MG Series MVB Series


### AQ series

The machine AQ series is developing for the demand of high performance cutting, fitted with generously sized guideways and equipped with a mechanical, two steps direct spindle head as standard which is directly coupled to the precision spindle.

AQ850


#### Feature:

- · Used the ultra-heavy load, high accuracy and low friction coefficient with 0.003~0.005 roller linear guide ways, provides the high keen dynamic performance, energy consumption at least 40% can be saving.
- Every major contact surface, are all scrapped by excellent skill. Ensure the geometric accuracy in top level and satisfy customer's quality requirement.
- All major parts such as machine bed and column, are made by best quality MEEHANITE casting to ensure stability of machine.



#### The full equipment

The basic configuration includes very vital component. Required for demanding machining.



High performance chip discharge using Y direction screw type conveyors and X direction caterpillar type conveyor.

#### Detail:

- · Electronic handwheel with axis selector.
- · Precision spindle with directly coupled drive motor.
- · Integrated spindle temperature control system.
- · Automatic tool change with swing arm; 24/32/40 pockets with directional logic.
- · Digitally controller AC servo motors with encoder in the X, Y and Z axis.
- · Central lubrication system for all guideways and ball screws.
- · Coolant unit for exterior cooling.
- · Chip flush system and two sets Y direction screw type conveyors in the working envelope.
- · Interior form A coolant through spindle supply, pump capacity of 20 bar as option.
- · Caterpillar type conveyor to discharge chip from the machine.
- · Air blast during tool change.
- · Air nozzle for dry machining.
- · Spray gun and air gun for cleaning operations in the working area.
- · Roof enclosure guarding system.
- · Preparation of electrical equipment for 4th axis connectivity
- · Work lights
- · Signal lamp indicating machine status.
- · Foundation kit and tool box
- · Transformer

		AQ850	AQ1050	AQ1265	AQ1465	AQ1665
Strokes	Unit					
X travel (left & right)	mm (in)	800(31.5)	1,020(40.2)	1,200(47.2)	1,400(55.1)	1,600(63.0)
Y travel (in & out)	mm (in)	510(20.1)	510(20.1)	650(25.6)	650(25.6)	650(25.6)
Z travel (up & down)	mm (in)	510(20.1)	510(20.1)	610(24.0)	610(24.0)	610(24.0)

Table dimensions	Unit					
Table size (X direction)	mm (in)	1,000(39.4)	1,200(47.2)	1,400(55.1)	1,600(63.0)	1,750(68.9)
Table size (Y direction)	mm (in)	510(20.1)	510(20.1)	650(25.6)	650(25.6)	650(25.6)
Table load capacity	kg (lb)	500(1,102.3)	600(1,322.8)	1,000(2,204.6)	1,000(2,204.6)	1,000(2,204.6)

First Class of Structure Design Concept and Strictly Qualified assembly

**AQ850** 

### Tool magazine

WELE is offering the arm type tool magazine as 24 tools (STD); 32/40 tools (OPT)

### ·Significant Structure Design

Multi-tools magazine positive load on the column, decreased vibration and increased the machine stability while tool in exchange.

#### Main Construction


Main constructions are made of the best quality Meehanite casting. The components are annealed and artificially aged to ensure the highest possible precision.

### ·Linear Guide Way

Used ultra-heavy load roller linear guideways. To ensure workpiece can obtain excellent tolerance and geometric accuracy.

### ·Simulation & Analysis

Refer to the Theory of Material Mechanics; The main structure is supporting by the best proportion.



#### · Servo motor

Z axis brake system uses great level servo motor with  $\alpha$ 22-B series replace counterweight to providing huge power output. Rapid dynamic response offers the precision and smooth of machining mold surface. Three axes use high end  $\alpha$  i servo motor.

MVB Series

G00 (X/Y/Z): 48/48/36 m/min [AQ50 series].

### Spindle Design

Direct driven 10,000 rpm [STD]
Direct driven 12,000 rpm [OPT]
Direct driven 15,000 rpm [OPT]

### Cutting Feedrate

G01:10 m/min

#### · Ball screw

Pretension ball screws in all 3 axes; Enhance the rigidity and backlash free on ball screw. Supplying excellent in stability and accuracy.

#### · Y axis travel

Super 650mm Y axis travel is the Max. range of the same class product.
[AQ 65 series]



AQ1050 AQ1265 AQ1465 AQ1665 AA 65 Series AA 80 Series AA 90 Series **AQ Series VQ** Series **UG Series** RB Series SB Series LB Series MB Series **HB Series** 

# **Spindle Configuration**



AQ850

30min, S3 60% Operating Zone

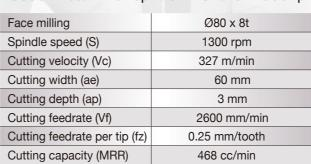
α6/12,000 rpm, Direct-driven (STD)

 $\alpha$ 8/10,000 rpm Belted (OPT)  $\alpha$ 15/15,000iT rpm Direct-driven (OPT)

# **High Efficiency Cutting Performance**

AQ850 Direct Driven Spindle CAT40-12000 rpm AC 15/18.5 kW (OPT)

Material: S45C





End milling $\phi$ 32x2t	Side milling	Slot milling
Spindle speed (S)	1400 rpm	1400 rpm
Cutting velocity (Vc)	140 m/min	140 m/min
Cutting width (ae)	16 mm	32 mm
Cutting depth (ap)	32 mm	16 mm
Cutting feedrate (Vf)	280 mm/min	280 mm/min
Cutting feedrate per tip (fz)	0.1 mm/tooth	0.1 mm/tooth
Cutting capacity (MRR)	143 cc/min	143 cc/min



Drilling ø33	Use 20 bar CTS (Opt)
Spindle speed (S)	2000 rpm
Cutting velocity (Vc)	207 m/min
Cutting feedrate (Vf)	250 mm/min
Cutting feedrate per tip (fz)	0.125 mm/rev
Cutting capacity (MRR)	214 cc/min



Rigid tapping	M30xP3.5	M4xP0.7
Spindle speed (S)	180 rpm	2000 rpm
Cutting feedrate (Vf)	630 mm/min	1400 mm/min

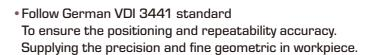


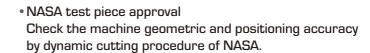
**AQ850** AQ1050 AQ1265 AQ1465 AQ1665 AA 65 Series AA 80 Series AA 90 Series **AQ Series VQ** Series **UG Series VTC Series RB Series** SB Series LB Series MB Series **HB Series UB Series** MG Series MVB Series



- Accuracy comes from our core technology of scraping skill.
- Every major contact surfaces, are all scrapped to assure the geometric accuracy in top level and satisfy customer's quality requirement.

 Ball bar circular interpolation measurement
 Optimized circular interpolation on XY, YZ, XZ planes by tuning each servo drives.





- Spindle vibration, noise checking
- Modal testing and analysis
- Every key components quality assurance was by German WENZEL 3D CMM machine.



















## User-friendly down to the last detail





### Ergonomic design

The layout and design of the control panel as well as access to the working envelope have been defined by machine operators with experience in the field. In addition to the swivel/rotating control panel with angled keyboard, especially wide opening working envelope door have been reduced to an absolute minimum. Even with very large workpiece, over head crane loads can be easily swung over to the middle of the table.

#### Easy clean

To clean the interior and working envelope, the machine equipped with a front access purge spray gun and air blast located at the left and right, easy to reach.




# Standard and optional accessories



Coolant around spindle (STD)





Remote handwheel control (STD)



Air blast coolant system (STD)



Spray gun and air blast (STD)



Operation cycle finish and alarm lights (STD)



Recycling lubrication oil collector (STD)




(STD)



Spindle temperature control system 4th axis interface prepared (OPT)

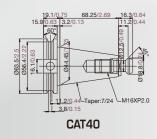


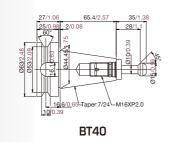
Caterpillar type chip conveyor (OPT)



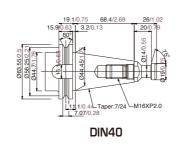
Oil skimmer (OPT)

### Tool Shank and Pull Stud Dimension



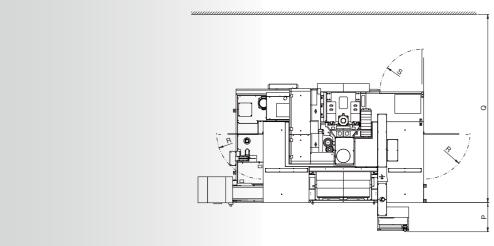


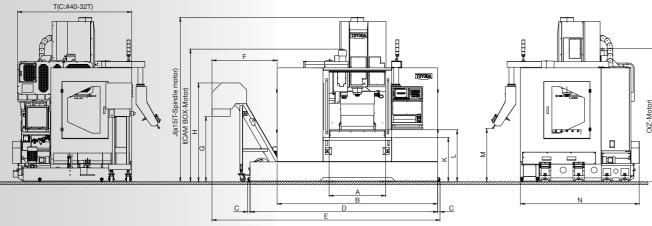
**AQ850** 



Unit: mm(inch)

# Machine Dimension and Space Requirement

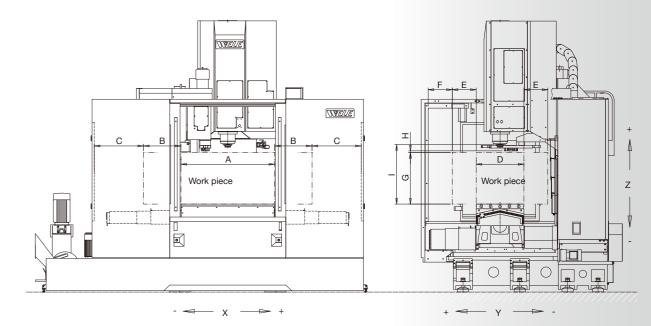




				/ *	. 1
	Inıt	٠.	mm	l $l$ $n$ $n$	h
U	,,,,,	١.	mm	HIIL	

Model	Α	В	С	D	Е	F	G	Н	1	J	К	L	М	N	0	Р	Q	R	S	Т
AQ850	1020	2900			4130	1180														
AUSOU	(40.2)	(114.2)	45	3390	(162.6)	(46.5)	1185	1790	2400	2975	800	940	960	2150	2410	530	3400	R835	R782	2065
AQ1050	1200	3100	(1.8)	(133.5)	4300	1150	(46.7)	(70.5)	(94.5)	(117.1)	(31.5)	(37)	(37.8)	(84.6)	(94.9)	(20.9)	(133.9)	(32.9)	(30.8)	(81.3)
AG 1050	(47.2)	(122)	. ,	, ,	(169.3)	(45.3)	, ,	, ,		, ,	. ,	. ,		, ,	. ,	<u> </u>	, ,	, ,		` ′
AQ1265	1400	3440		3570	4640															
AG 1203	(55.1)	(135.4)		(140.6)	(182.7)															
AQ1465	1600	3920	45	3920	5120	1150	1180	1790	2530	3100	800	940	960	2420	2530	580	3750	R835	R893	2160
AG 1465	(63)	(154.3)	(1.8)	(154.3)		(45.3)	(46.5)	(70.5)	(99.6)	(122)	(31.5)	(37)	(37.8	(95.3)	(99.6)	(22.8)	(147.6)	(32.9)	(35.2)	(85)
AQ1665	1750	4340		4340	5540															
AG 1005	(68.9)	(170.9)		(170.9)	(218.1)															

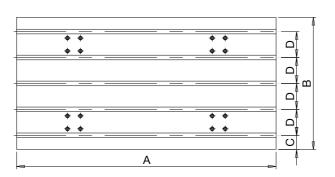
# **Inside of Working Area Dimensions**

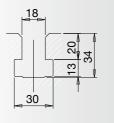


Unit: mm(inch)

Model	А	В	С	D	Е	F	G	Н	l l
AQ850	1000 (39.4)	400 (15.7)	525 (20.7)	510	255	260	550	20 (0.8)	125-635
AQ1050	1200 (47.2)	510 (20.1)	415 (16.3)	(20.1)	(10.0)	(10.2)	(21.7)	20 (0.6)	(4.9-25)
AQ1265	1400 (55.1)	600 (23.6)	395 (15.6)						
AQ1465	1600 (63)	700 (27.6)	435 (17.1)	650 (25.6)	325 (12.8)	210 (8.3)	660 (26.0)	20 (0.8)	150-760 (5.9-29.9)
AQ1665	1750 (68.9)	800 (31.5)	470 (18.5)						

### **Table Dimensions**





Unit: mm(inch)

Model	А	В	С	D
AQ850	1000 (39.4)	510 (20.1)	55 (2.2)	100 (3.9)
AQ1050	1200 (47.2)	510 (20.1)	55 (2.2)	100 (3.9)
AQ1265	1400 (55.1)	650 (25.6)	75 (3)	100 (3.9)
AQ1465	1600 (63)	650 (25.6)	75 (3)	100 (3.9)
AQ1665	1750 (68.9)	650 (25.6)	75 (3)	100 (3.9)

# **Technical specifications**

Specification / Model	Unit	AQ850	AQ1050	AQ1265	AQ1465	AQ1665		
Travel								
X travel	mm (in)	800 (31.5)	1,020 (40.2)	1,200 (47.2)	1,400 (55.1)	1,600 (63.0)		
Y travel	mm (in)	510	(20.1)		650 (25.6)			
Z travel	mm (in)	510	(20.1)	610 (24.0)				
Distance from spindle nose to table top	mm (in)	125-635	(4.9-25)	15	50~760 (5.9~29	.9)		
Table								
Table size (X direction)	mm (in)	1,000 (39.4)	1,200 (47.2)	1,400 (55.1)	1,600 (63.0)	1,750 (68.9		
Table size (Y direction)	mm (in)	510 (	(20.1)		650 (25.6)			
Table load capacity	kg (lb)	500 (1,102.3)	600 (1,322.8)		1,000 (2,204.6)			
Spindle								
Spindle speed	rpm	Direct driv	en / 10000	Dir	rect driven / 100	000		
Spindle motor (cont./30 min. rating)	kW (HP)	5.5/7.5	(7.5/11)		5.5/7.5 (7.5/11)			
Spindle Torque (cont./30 min. rating)	Nm (lb-ft)	35/48 (2	5.9/35.5)	35/48 (25.9/35.5)				
Spindle taper		BB	T40		BBT40			
Feedrate								
Rapid traverse rate (X axis)	mm(in)/min	48,000 (	(1,889.8)	;	36,000 (1,417.3	)		
Rapid traverse rate (Y axis)	mm(in)/min	48,000	(1,889.8)	;	36,000 (1,417.3	)		
Rapid traverse rate (Z axis)	mm(in)/min	36,000	(1,417.3)	;	30,000 (1,181.1	)		
Cutting feedrate	mm(in)/min	1-10,000 (0.04-393.7)		1-10,000 (0.04-393.7)				
Tool magazine								
Tool magazine capacity	pockets	2	4		24			
Max. tool diameter/ adjacent pocket empty	mm (in)	80/150	(3.1/5.9)	80/150 (3.1/5.9)		)		
Max. tool length	mm (in)	250	(9.8)		250 (9.8)			
Max. tool weight	kg (lb)	7 (1	5.4)		7 (15.4)			
Accuracy								
Positioning accuracy (JIS 6338)	mm (in)	±0.005/300	(0.0002/11.8)	±0.0	05/300 (0.0002	/11.8)		
Positioning accuracy (VDI 3441)	mm (in)	P≦0.012	2 (0.0005)	P≦0.015 (0.0006)				
Repeatability (JIS 6338)	mm (in)	±0.003 (0.0001)		±0.003 (0.0001)			±0.003 (0.0001)	
Repeatability (VDI 3441)	mm (in)	Ps≦0.00	6 (0.0002)	P:	s≦0.008 (0.000	03)		
Space requirement & weight								
Machine length	mm (in)	2,900 (114.2)	3,100 (122.0)	3,440 (135.4)	3,920 (154.3)	4,340 (170.		
Machine width	mm (in)	2,150	(84.6)		2,420 (95.3)			
Machine height	mm (in)	2,900	(114.2)		3,025 (119.1)			
Machine weight	kg (lb)	6,700 (14,771)	7,200 (15,873.3)	7,700 (16,975.6)	8,100 (17,857.5)	8,600 (18,959.		

AQ850

# Standard and optional accessories

	•:	Standard	O: Opti	on X : N	lot avaiable
Specification / Model	AQ850	AQ1050	AQ1265	AQ1465	AQ1665
*BBT40 spindle taper					
*DIN40 spindle taper	0	0	0	0	0
*CAT40 spindle taper	0	0	0	0	0
*DIN50 spindle taper with its tool magazine	Х	Х	0	0	0
*CAT50 spindle taper with its tool magazine	Х	Х	0	0	0
*HSK A63 spindle taper with its tool magazine	0	0	0	0	0
*HSK A100 spindle taper with its tool magazine	Х	Х	0	0	0
*10,000 rpm belted spindle (BT#40)	•	•	•	•	
*12,000 rpm direct driven spindle (7.5/11HP) BBT40	0	0	0	0	0
*12,000 rpm direct driven spindle (15/20HP) BBT40	0	0	0	0	0
*15,000 rpm direct driven spindle (20/25HP) BBT40	0	0	0	0	0
*Column raise up for 200mm	0	0	0	0	0
*Spindle oil cooler	•	•	•	•	
*Centralized automatic lubricating system	•	•	•	•	
*Roof enclosure guarding system	•	•	•	•	•
*Flood coolant system (Pump & tank)	•	•	•	•	
*Recycling lubricating oil collector for 3 axes	•	•	•	•	•
*Chip auger	•	•	•	•	
*Caterpillar types conveyor and bucket	0	0	0	0	0
*20 capacity of umbrella type tool magazine (Tool holder #40)	0	0	Х	Х	Χ
*24 capacity of arm type tool magazine (Tool holder #40)	•	•	•	•	•
*32 capacity of arm type tool magazine (Tool holder #40)	0	0	0	0	0
*40 capacity of arm type tool magazine (Tool holder #40)	0	0	0	0	0
*Rigid tapping	•	•	•	•	
*Switch for manual tool clamping	•	•	•	•	•
*Remote handwheel control	•	•	•	•	
*Work light	•	•	•	•	•
*Operation cycle finish and alarm lights	•	•	•	•	
*RS232 interface	•	•	•	•	•
*Spray hose for chip wash down			•	•	
*Foundation bolt kit	•			•	
*Machine manuals					
*Linear scale feedback system for 3 axes	0	0	0	0	0
*Coolant through the tool adapter	0	0	0	0	0
*Coolant through the spindle (Form A)	0	0	0	0	0
*Automatic tool length measurement (Renishaw or Blum)	0	0	0	0	0
*Automatic workpiece measuring system (Renishaw or Blum)	0	0	0	0	0
*4th axis interface prepared	0	0	0	0	0
*CNC rotary table	0	0	0	0	0
*FANUC 0iMD controller	•	•	•	•	
*FANUC 31iMB controller	0	0	0	0	0
*Heidenhain iTNC 530 controller	0	0	0	0	0

MVB Series

<sup>\*\*</sup>Product specifications and accessories are subject to change without notice.

 $<sup>\,{}^\</sup>star\,{}^\star\text{Product}$  specifications and accessories are subject to change without notice.